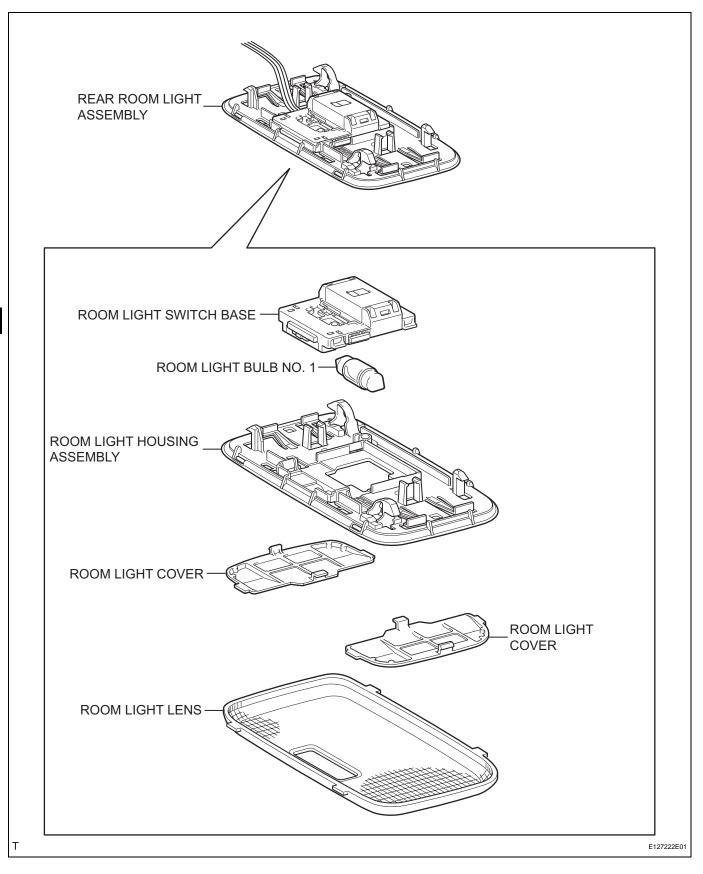
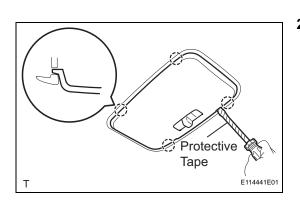
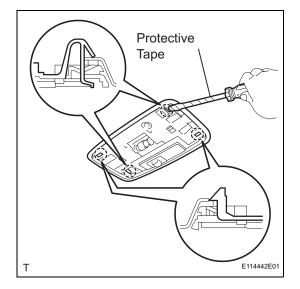
## **REAR ROOM LIGHT ASSEMBLY**

## COMPONENTS





## T B124365E01



## REMOVAL

- 1. DISCONNECT CABLE FROM NEGATIVE BATTERY TERMINAL
- 2. REMOVE REAR ROOM LIGHT ASSEMBLY
  - (a) Using a screwdriver with its tip wrapped in protective tape, disengage the 4 claws and remove the room light lens.

(b) Using a screwdriver with its tip wrapped in protective tape, disengage the 4 claws and remove the 2 covers.

(c) Using a screwdriver with its tip wrapped in protective tape, disengage the 4 claws.